

CKD in Primary Care: new approaches to reduce inequalities and save lives

"3 within 3" Early Identification and Optimisation Pathways

RationaleSlide 3The Kidney Health Check in adults living with diabetes and hypertension: LKN CKD Identification PathwaySlide 4In Adults with Chronic Kidney Disease: 3 Triggers to Start "3 Key InterventSlides 5-6"3 key interventions within 3 months to save lives" in adults living with dia LKN CKD Optimisation Pathway		
RationaleSlide 3The Kidney Health Check in adults living with diabetes and hypertension: LKN CKD Identification PathwaySlide 4In Adults with Chronic Kidney Disease: 3 Triggers to Start "3 Key InterventSlides 5-6"3 key interventions within 3 months to save lives" in adults living with dia LKN CKD Optimisation PathwaySlides 7-8"3 key interventions within 3 months to save lives" in adults living with ch LKN CKD Optimisation Pathway	Contents of this info	ormation pack:
LKN CKD Identification PathwaySlide 4In Adults with Chronic Kidney Disease: 3 Triggers to Start "3 Key InterventSlides 5-6"3 key interventions within 3 months to save lives" in adults living with diaLKN CKD Optimisation PathwaySlides 7-8"3 key interventions within 3 months to save lives" in adults living with chLKN CKD Optimisation Pathway	Slide 2	Stating the case for change in how we identify and manage Chronic Kidney Di <i>Rationale</i>
Slides 5-6 "3 key interventions within 3 months to save lives" in adults living with dia LKN CKD Optimisation Pathway Slides 7-8 "3 key interventions within 3 months to save lives" in adults living with ch LKN CKD Optimisation Pathway	Slide 3	The Kidney Health Check in adults living with diabetes and hypertension: how LKN CKD Identification Pathway
LKN CKD Optimisation Pathway Slides 7-8 "3 key interventions within 3 months to save lives" in adults living with ch LKN CKD Optimisation Pathway	Slide 4	In Adults with Chronic Kidney Disease: 3 Triggers to Start "3 Key Interventions
LKN CKD Optimisation Pathway	Slides 5-6	"3 key interventions within 3 months to save lives" in adults living with diaber LKN CKD Optimisation Pathway
Slides 9-10 Acknowledgements and References	Slides 7-8	"3 key interventions within 3 months to save lives" in adults living with chron <i>LKN CKD Optimisation Pathway</i>
	Slides 9-10	Acknowledgements and References

Disease

ow to identify CKD early

ns within 3 months to save lives"

etes and chronic kidney disease

nic kidney disease

Optimising Identification & Management of Chronic Kidney Disease: A Rationale

What is Chronic **Kidney Disease?** CKD is "a reduction in kidney function or damage to structure over a period of 3 months with associated health implications."

Albuminuria is the most common marker of kidney damage.

A high-risk condition for cardiovascular disease. £1.45 billion in annual costs to NHS.

Failure to identify and treat CKD doubles mortality, meaning it is important to ensure people are on optimal therapies as soon as possible.

What does the evidence tell us? Albuminuria is an independent risk factor for progression to end stage kidney disease and cardiovascular mortality, at any eGFR. uACR is therefore essential in combination with eGFR to diagnose CKD in high-risk patients.

Diagnosing and coding CKD early enables people to access interventions such as lifestyle advice and pharmacotherapy to reduce the risk of CKD progressing and of significant cardiovascular complications.

RAS/RAAS blockade is recommended by NICE (CG203, 2021) for those with an uACR >70mg/mmol, or with an uACR >30mg/mmol if hypertensive.

Significant clinical benefit demonstrated with combined RAS/RAAS blockade and SGLT-2 inhibition, even at uACR as low as 22.6mg/mmol in people living with CKD (1, 2).

An SGLT-2 inhibitor in combination with maximum tolerated RAS/RAAS blockade therapy is therefore now recommended by NICE (TA775, March 2022) for: Adults living with Type 2 diabetes and chronic kidney disease and Adults living with chronic kidney disease without diabetes, if their uACR is >22.6mg/mmol.

London Kidney Network: The challenge for London & Surrey Heartlands

High levels of social deprivation

The London Kidney Network's vision is to support primary care to identify CKD early, reduce variability in detection and management, and optimise interventions such as RAS/RAAS blockade and SGLT-2 inhibitors to save lives.



Ethnically diverse populations

Poor outcomes due to high rates of undiagnosed and uncoded CKD Significant variation in clinical practice

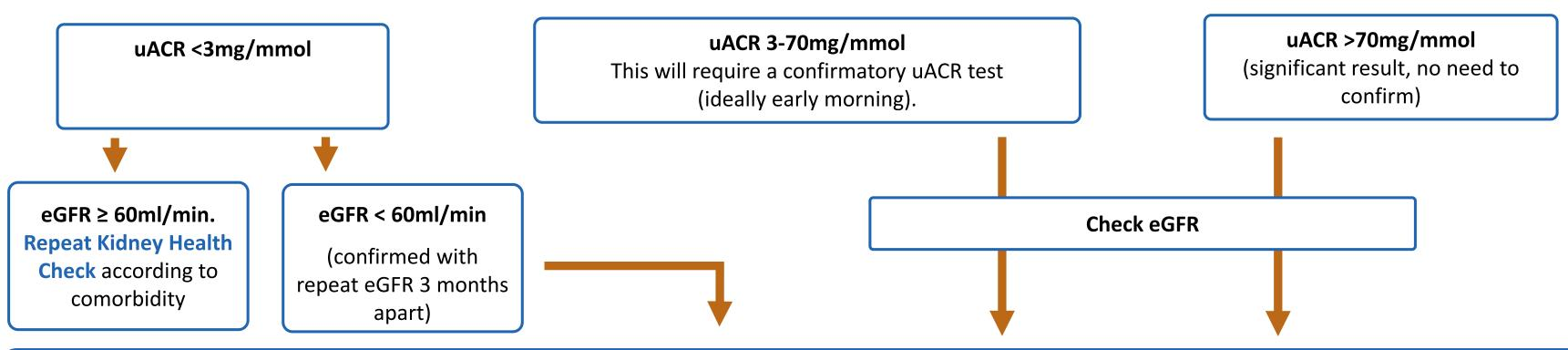


The **Kidney Health Check** for Adults Living with Diabetes or Hypertension: How to identify Chronic Kidney Disease *early*! LKN CKD Early Identification Pathway

What is a Kidney Health Check? It is the combination of both an eGFR and a uACR test

Who should have a Kidney Health Check?

- 1. People living with **diabetes** should have a yearly kidney health check
- 2. People living with hypertension should have a kidney health check every 1-5 years (annually for poorly controlled hypertension)
- 3. See <u>NICE CKD Assessment and Management</u> for ACR testing in other health conditions

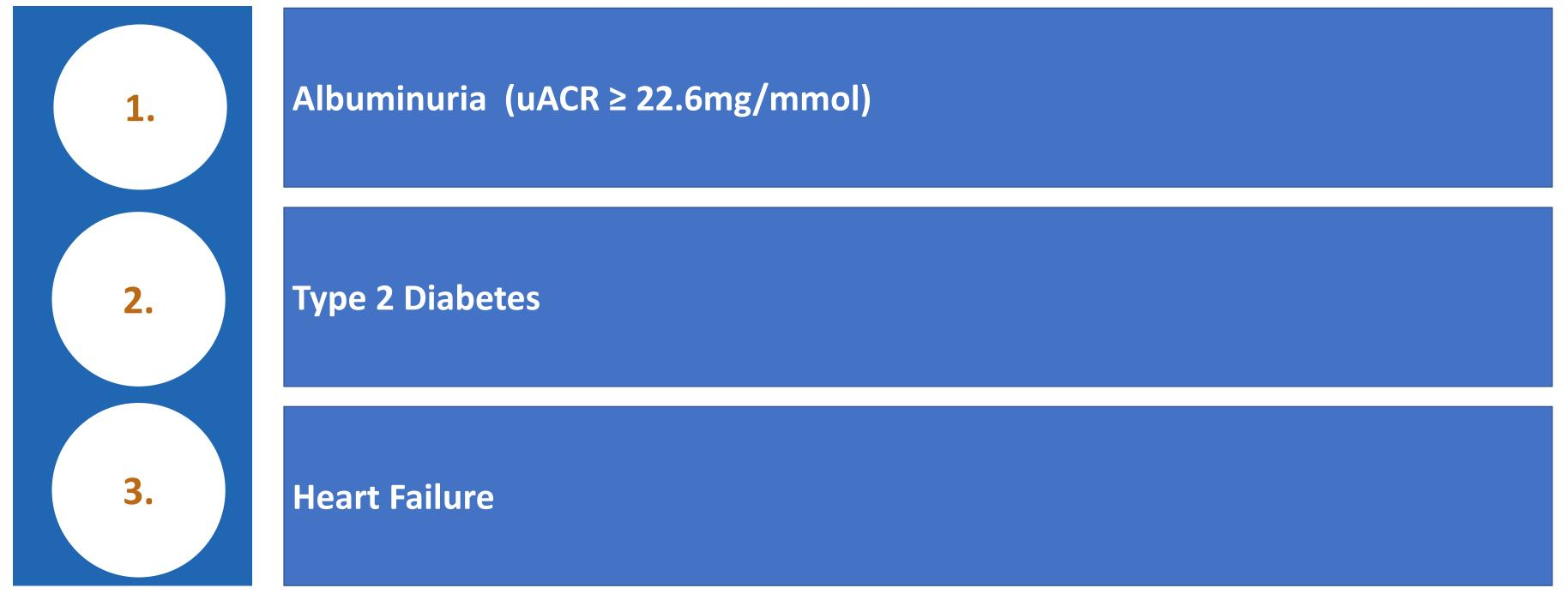


- 1. INFORM the patient that they have **Chronic Kidney Disease (CKD).**
- 2. If eGFR is < 60ml/min, consider discussing Kidney Failure Risk equation see link: KFRE.
- 3. Add coding for CKD (including CKD G1 and G2) and albuminuria category, into the patient record.
- 4. Discuss with the person their uACR number, eGFR number, BP and HbA1c if living with diabetes.
- 5. Explain what each term means and the factors that can cause CKD or diabetic kidney disease: raised BP, raised HbA1c, obesity.
- 6. Give lifestyle advice and connect them with support services where suitable: weight management enhanced services, exercise, and smoking cessation (see online guidance). Offer advice on avoiding NSAIDS/sick day rules.
- 7. Implement the LKN CKD Optimisation Pathways for proteinuric CKD with or without diabetes.



In Adults with Chronic Kidney Disease

Be aware of these **3 triggers** to start "3 key actions within 3 months to save lives"



London Kidney Network, September 2022

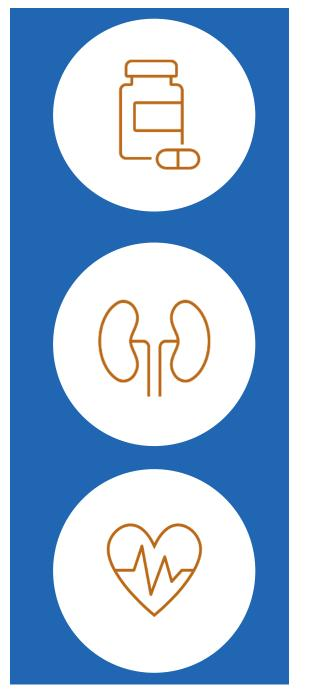




"3 within 3" 3 key actions within 3 months to save lives

LKN CKD Optimisation Pathway

In adults with Type 2 diabetes and CKD (eGFR 25 – 75ml/min/1.73m²)



ACTION 1 (Month 1) Maximum intensity RAS/ RAAS blockade

First, ensure the patient is on a statin, unless contraindicated. Start ACE-inhibitor or ARB and titrate to maximum tolerated licensed dose (NICE, NG203) within one month

ACTION 2 (Month 2) **Initiate SGLT-2 inhibitor according to license**

Consider/ counsel on risks of diabetic ketoacidosis (which may be euglycaemic), sick day rules, risk of UTI/fungal infections. Consider adjusting sulfonylureas/insulin where eGFR >45ml/min and HbA1c < 58mmol/mol to mitigate risk of hypoglycaemia.

ACTION 3 (Month 3) Initiate further blood pressure agent to target 140/90mmHg unless uACR >70mg/mmol (then 120-129/80mmHg)

If BP remains above target initiate 2nd line BP agents as per NICE guidance (*NG203/NG136*)

London Kidney Network, September 2022



3 key actions within **3** months to save lives

LKN CKD Optimisation pathway for adults with Type 2 Diabetes and CKD (eGFR 25 – 75ml/min/1.73m²)

(excluding people with polycystic kidney disease or on immunological therapy for renal disease, and renal transplant patients)



Month 1, Visit 1: RAS/ RAAS blockade

Initiate Atorvastatin 20mg OD unless contra-indicated or Increase dose up to 80mg OD to achieve target cholesterol level

Initiate treatment with ACEi (e.g. Ramipril 5mg once daily) or ARB (e.g. Irbesartan 150mg once daily). Increase to maximum licenced dose tolerated to achieve BP <140/90mmHg. If uACR is >70mg/mmol, target 120-129/80mmHg. Other BP agents may need to be reduced to optimise ACEi/ARB dosing.

In people with significant frailty, consider individualised BP targets as appropriate.

Recheck creatinine and potassium within 2 weeks; accept 30% increase in creatinine or 25% decrease in eGFR with initiation/dose change in ACEi/ARB. If over 25% change in eGFR or $K \ge 6 \text{mmol/I}$, consult local renal team.

Stop nephrotoxic medications : Advise against use of NSAID's and discuss alternatives

Refer or re-refer to local specialist services at any stage if required

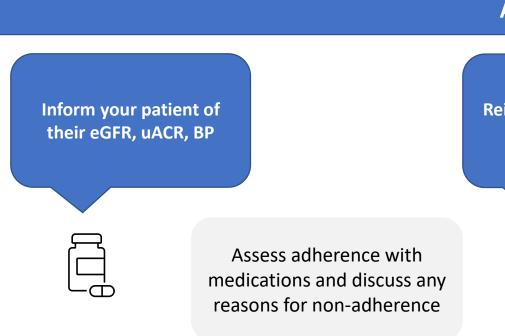


Month 2, Visit 2: SGLT2 inhibitor treatment

- Initiate treatment with SGLT2 inhibitor (as per license)
- Counsel patient on sick day rules, the risk of UTI/fungal infections Suspend SGLT-2i if vomiting, in severe sepsis and peri-operatively

✓ Counsel on signs and symptoms of diabetic ketoacidosis (DKA). A that DKA may be in the context of euglycaemia. Consider adjusting sulfonylureas/insulin in those with eGFR <45m and glycated Hb < 58mmol/mol to mitigate the complication of hypoglycaemia.

Counsel patient regarding avoidance of foot complications (suspe SGLT-2i if acute foot ulceration/ischaemia develops).



London Kidney Network, September 2022



	Month 3, Visit 3: Continue RAS/RAAS blockade, and optimise blood pressure
ns. Iy.	 Initiate further blood pressure agent to target to <140/90mmHg, or 120-129/80mmHg if uACR >70mg/mmol.
Advise	For more information:
ml/min	NICE NG203 Chronic Kidney Disease: Assessment and Management
,	Hypertension in Adults: Diagnosis and Management (NG136)
	Dapagliflozin for treating chronic kidney disease (NICE TA775, 2022)
end	UK Kidney Association Clinical Practice Guideline: SGLT-2 Inhibition in
	adults with kidney disease (October 2021)

At each review:

Reiterate the meaning of each marker

Discuss progress with each target



Give detailed no added salt diet advice and/or refer to local specialist services





"3 within 3" 3 key actions within 3 months to save lives

LKN CKD Optimisation Pathway

In adults with albuminuria, without Type 2 diabetes $(uACR \ge 22.6 mg/mmol and eGFR 25 - 75 ml/minute/1.73 m^2)$

ACTION 1 (Month 1) Maximum intensity RAS/ RAAS blockade

First, ensure the patient is on a statin, unless contraindicated. Start ACE-inhibitor or ARB unless contraindicated, and titrate to maximum tolerated licensed dose (*NICE*, NG203) within one month

ACTION 2 (Month 2) **Initiate SGLT-2 inhibitor according to license**

Counsel patient on sick day rules, and the risk of UTI/fungal infection.

ACTION 3 (Month 3) Initiate further blood pressure agent to target <140/90mmHg unless uACR >70mg/mmol (then <130/80mmHg)

If BP remains above target initiate 2nd line BP agents as per NICE guidance (*NG203/ NG136*)



3 key actions within **3** months to save lives

LKN CKD Optimisation pathway for adults with CKD and albuminuria (defined as uACR ≥22.6mg/mmol and eGFR 25 – 75ml/minute/1.73m²)

(excluding people with polycystic kidney disease or on immunological therapy for renal disease, and renal transplant patients)



Month 1, Visit 1: RAS/ RAAS blockade

Initiate Atorvastatin 20mg OD unless contra-indicated or Increase dose up to 80mg OD to achieve target cholesterol level

Initiate treatment ACEi (Ramipril 5mg once daily) or ARB (Irbesartan 150mg once daily) unless contraindicated. Increase to maximum licenced dose tolerated to achieve BP <140/90mmHg. If uACR is >70mg/mmol, target 120-129/80mmHg. Other BP agents may need to be reduced to optimise ACEi/ARB dosing.

In people with significant frailty, consider individualised BP targets as appropriate.

Recheck creatinine and potassium within 2 weeks; accept 30% increase in creatinine or 25% decrease in eGFR with initiation/dose change in ACEi/ARB. If over 25% change in eGFR or $K \ge 6$ mmol/l, consult local renal team.

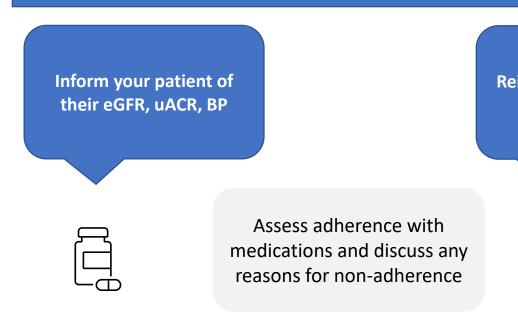
Stop nephrotoxic medications : Advise against use of NSAID's and discuss alternatives

Refer or re-refer to local specialist services at any stage if required



Month 2, Visit 2: SGLT2 inhibitor treatment

- ✓ Initiate treatment with SGLT2 inhibitor (as per license)
- Counsel patient on sick day rules, the risk of UTI/fungal Λ infections. Suspend SGLT-2i if vomiting, in severe sepsis and peri-operatively.



London Kidney Network, September 2022



Month 3, Visit 3: Continue RAS/RAAS blockade, and optimise blood pressure

Initiate further blood pressure agent to target to <140/90mmHg, or 120-129/80mmHg if uACR >70mg/mmol.

For more information: NICE NG203 Chronic Kidney Disease: Assessment and Management Hypertension in Adults: Diagnosis and Management (NG136) Dapagliflozin for treating CKD NICE TA775

UK Kidney Association Clinical Practice Guideline: SGLT-2 Inhibition in adults with kidney disease (October 2021)

At each review:

Reiterate the meaning of each marker

Discuss progress with each target



Give detailed no added salt diet advice and/or refer to local specialist services





CKD in Primary Care: new approaches to reduce inequalities and save lives

References & Acknowledgements

References

- Heerspink HJL, Stefánsson, BV, Correa-Rotter R, et al. Dapagliflozin in patients with chronic kidney disease. N Engl J Med. (2020) 383:1436-1446. doi:10.1056/NEJMoa2024816
- Perkovic V, Jardine MJ, Neal B, Bompoint S, Heerspink HJL, Charytan DM, et al. Canagliflozin and renal outcomes in type 2 diabetes and nephropathy. New Engl J Med. (2019) 380:2295-306. doi: 10.1056/NEJMoa1811744

The London Kidney Network reviewed the following guidelines in producing these pathways:

- Dapagliflozin for treating chronic kidney disease (NICE TA775, published March 2022) 1.
- Chronic Kidney Disease: Assessment and Management (NICE guideline NG203, updated November 2021) 2.
- UK Kidney Association Clinical Practice Guideline: Sodium-Glucose Co-Transporter-2 (SGLT-2) Inhibition in Adults with Kidney Disease (published October 2021) 3.
- Clinical Practice Guidelines for management of hypertension and renin-angiotensin-aldosterone system blockade in adults with diabetic kidney disease: 2021 update 4. (UK Kidney Association and Association of British Clinical Diabetologists)
- Hypertension in adults: diagnosis and management (NICE guideline NG136, updated March 2022) 5.

Acknowledgments

The London Kidney Network gratefully acknowledges the stakeholder feedback during the development of these pathways, including feedback from CKD nurses, GP's, nephrologists, pharmacists, and diabetologists.





Thank you to those who were involved in producing the **LKN CKD Early Identification & Optimisation Pathways**

Dr Neel Basudev Dr Stephen Thomas Dr Sally Hull Professor Hugh Gallagher **Professor Nicola Thomas Catherine Croucher** Linda Tarm Sinead Burke Stephen Cass

Dr Catriona Shaw Dr Kieran McCafferty Dr Andrew Frankel Dr Kate Bramham Dr Amrit Lamba **Professor David Wheeler** Dr Mark Cohen Dr Eltham Asgari Dr Richard Hull **Dr Robert Elias**